

1/4




Features


- Unique humanized design of clamp-proof makes it safer to use
- Bluetooth or button control
- Low-power loss chipset,longer standby time
- Electronic limit,limit can be set through motor button quickly
- Can easily change between Step by step function and continuously moving function
- Change the running direction quickly
- 3rd intermediate limit position
- Save limits when power off.
- Powered by four cells of AA batteries or by adapter(DC5V ,1.5A)



Application





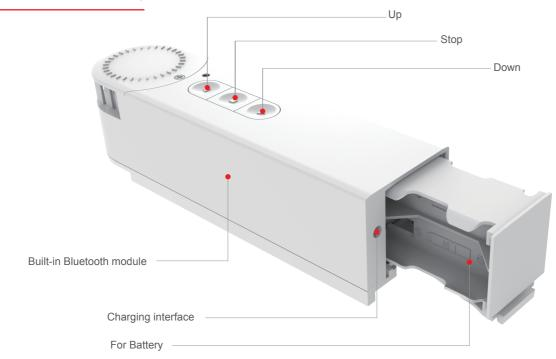




Technical parameter

Item code	Torque (Kg) (N.m)	Output speed (rpm)	Max turns (turn)	Rated consumption (W)	Rated voltage (V)	Rated current (A)	Product dimension (mm)	IP index (IP)	Max lifting weight (Kg)	battery lasting time
WSQMA	0.6	40	∞	6	5	1.2	166.5*45*45.8	20	4	3months

Structure display




Dimensions







Bead/Cord Compability





Installation



